Professional laundry

Explore the Premium Collection









Professional Washers and Dryers designed for long-lasting, heavy-duty use

The Whirlpool professional range of laundry appliances addresses the needs of small and large laundry facilities.

The range consists of washing machines and tumble dryers, with either medium and large load capacity. They are designed for maximum reliability and durability, ensuring they can withstand the toughest environments.

Premium washer

The best performance with low consuption.

6TH SENSE Technology

Resources saving

When it comes to daily laundry, saving energy matters. Whirlpool Professional products knows exactly how to do it, thanks to *6TH SENSE* Technology that uses sensors, a flow meter and pressure switch, to determine the exact load weight and adjust energy accordingly. In this way, the Premium washer offers an outstanding and efficient cleaning performance with great savings: up to 45% of energy*, at every wash.

*Tested on Full Load 45 min, Cotton, Mixed and ECO 40-60 cycles with vs without 6TH Sense.




ZenMotor

Enjoy the silence



ZERO VIBRATION, ABSOLUTE SILENCE (A class noise)

The Premium washer features innovative **ZEN Motor**, which is directly attached to the drum without the traditional belt, delivering outstanding cleaning results while minimizing noise and vibrations. Thanks to the direct rotation, the set of movements determined by the load and selected program are more precise, meaning optimized energy efficiency and improved steadiness.



SteamHygiene

The best hygiene & garment treatment



Forget bacteria. Pure, perfect cleaning become effortless. When Steam Hygiene is activated, laundry get sanitized by a hot steam flow at the end of the cycle. Air at 70°C/80°C fill the drum for 30 minutes, neutralizing up to 99,9% of Bacteria with no chemicals, in a powerful and natural way.


A deep sanitizing action that guarantee ultimate hygiene for the laundry. It's the optimal option for small business, such as care homes, sports and fitness club, hotels & B&B, where cleanliness and hygiene are vital to prevent contamination and the spreading of germs.



ANTI ALLERGY CYCLE

A special program that eliminate all the detergent traces and 99,99% of pollens, house dust mite, pet hair, all causes of allergies.

Ideal for environment such as care homes and nursery schools that must be always clean and safe because children are susceptibe to all types of illness.



FreshCare+ A new dimension of freshness



With the Premium washer, unloading the washer the very moment the cycle is over is no longer essential to avoid bad odours and creases: Fresh Care+ takes care of both. Once the cycle is over, a steam flow is released inside the drum, gently massaging the load with several slow bidirectional oscillantions. These combines actions **keep clothes fresh** inside the waher for **up to 6 hours after the end of the cycle**, preventing the proliferation of the main odor sources.

ANTI STAIN CYCLE

Through the More Cycle selection there is a set of very specific useful cycles, including the Quick Anti Stain Cycle, able to remove more 100 stains in just one hour. It is the perfect wahing programme for business with a rapid turnover of tablecloths and towels that need to be washed quickly and effectively.



Robustness & safety


EXTRA LONG LIFETIME

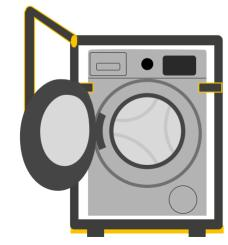
STUDIED TO LAST MUCH LONGER THAN A STANDARD WASHER

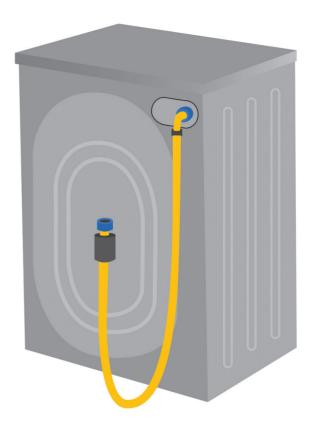
Built to bear all the electrical and mechanical safety tests required by the Machinery Directive 2006/42/EN.

Thanks to the sturdiness of its components, it's engeneered to performe up to 5.000 cycles without any problem.

The Life Cycle Test has been done with the Rinse & Spin cycle, the most stressful for the machine.









FULL AQUASTOP PROTECTION DEVICE

Equipped with the most effective anti-floading system made of a double inlet house and a tray on the base of the machine which collects the water in case of breakage while a sensor blocks immediately the incoming water.

Extreme safety, in case of breakage there is no fear of flooding and the machine automatically stops functioning.

Premium washers



6th SENSE Technology

The intuitive sensors adapt resources according to the size and type of load, guaranteeing optimal performance while saving energy, water and time.



Zen Motor Technology

The guietest motor on the market.



Steam Refresh

A flow of steam, that lasts just 20 minutes, removes unpleasant smells and relaxes fibers.



Steam Hygiene

This treatment removes up to 99.9% of the most common bacteria.



FreshCare+

It delicately steams and gently tumbles your laundry for up to 6 hours once the washing cycle is over.



Anti Allergy Cicle

It eliminates all the detergent traces and 99,99% of pollens, house dust mite, pet hair, all causes of allergies.



Anti Stain Quick Cycle

Remove more than 100 kinds of stains at 40° without the burden of pretreatment.















AWH 912S/PRO

Codice EAN: **8003437641503** Dim. (AxLxP): 850x600x640 mm

- 1200rpm
- LCD display
- Chrome finishing
- Large Porthole
- Stainless Steel Drum
- Beltless Direct Drive Motor
- A Noise Class
- Child Lock
- 25 Programs (some special like: Wool, Shirt, Bed&Bath, Duvet, Rapid, Pets stuff)
- Delay Timer
- Residual time indication
- Anti microbic bellow
- Full Aquastop Protection system
- Recyclability 87%

MAIN FEATURES Product description AWH 9125/PRO 12NC Code 859991660640 EAN Code 8003437641510 Load Capacity (kg) 9 kg Maximum Spin Speed (rpm) 1200 rpm Type of Control Panel LCD Type of Timer Electronic
EAN Code 8003437641510 Load Capacity (kg) 9 kg Maximum Spin Speed (rpm) 1200 rpm Type of Control Panel LCD
Load Capacity (kg) 9 kg Maximum Spin Speed (rpm) 1200 rpm Type of Control Panel LCD
Maximum Spin Speed (rpm) 1200 rpm Type of Control Panel LCD
Type of Control Panel LCD
Type of Control Panel LCD
Type of Timer Electronic
Panel Language Symbol/English
Main Colour of Product Silver
Plug Type Schuko
Drum Volume (L) 64
Type of Motor Direct Drive
Noise Insulation Zen Insulation
Type of Water Protection System Full Aquastop + 1 Eltek
Heating Type Electric
Number of Programmes 24
Drum Material Stainless Steel
WEIGHT & DIMENSIONS
Net Weight (kg) 80
Gross Weight (kg) 81.5
Height of the Product (mm) 850
Width of the Product (mm) 600
Depth of the Product (mm) 640
Height of the Packed Product (mm) 878
Width of the Packed Product (mm) 677
Depth of the Packed Product (mm) 699
TECHNICAL DATA
Voltage (V) 220-240V
Frequency (Hz) 50 Hz
Connection Rating (W) 1700
Water Consumption Eco Programme per cycle (Lt) 46
Remainig moisture % 53
Noise Level Spinning (dB(A) re 1 pW) 71 dB(A)
Noise Level Washing (dB(A) re 1 pW) 48 dB(A)
Noise Class A
Energy Efficiency Class B
Spin Drying Efficiency Class B





Professional dryers

Experience the next level of precise drying.

The new Supreme Care Professional Dryers combine the energy saving efficiency of the heat pump technology with the long-lasting durability for the commercial usage.

3Dry Technology Bulky items evenly dried



The 3Dry Technology allows **a unique three dimensional air distribution**, reaching every inch of the drum. The hot air enters both from the holes in the back of the drum and the holes on the lifters, ensuring a more powerful heat distribution. From today, uniform drying of bulky items such as bed linen is guaranteed with no more wet zones.

An eco-friendly solution

The heat pump reaches the energy efficiency a++



Thanks to the Sense Inverter Motor and the heat pump technology, the new Professional Supreme Care Dryers assure the **max energy efficiency without compromising the drying results.** To dry a full load with cotton cupboard dry, you can **save up to 60% kWh than a condenser standard.**





FreshCare+

Freshness and softness for up 6 hours




Fresh Care+ is the solution to keep the garments fresh and soft inside the drum **for up to 6 hours after the cycle ends**, avoiding the creation of bad smells and preventing from any folds, thanks to the ideal temperature condition kept inside of the drum for long, together with the delicate tumbling action. This technology allows consumers to unload the dryer whenever they need.



THE BEAUTY OF THE WOOL ALWAYS PRESERVED AT BEST

A delicate drying cycle that **respects the beauty of the finest woolen garments**, maintaining them soft and smooth as new. It gently dries garments labeled "hand wash". Thanks to the **Sense Inverter Motor**, that enables the satellization phase at the end of the cycle, the clothes cling to the side of the drum, so their fibres are protected from chafing and felting. The cycle is endorsed by the Woolmark Company and gained the prestigious **Woolmark Blue certification**.



Easy-Cleaning filter

Cleaning the filter has never been so easy



A little filter collects the fluff in the condensation area, making the cleaning operation easier than ever. It takes just 3 little steps: open the filter, pull the ergonomic handle to extract it and clean it. **The dryer will work for longer at its best.**



Premium dryers



6th SENSE Technology

The intuitive sensors adapt resources according to the size and type of load, guaranteeing optimal performance while saving energy, and time.



6th SENSE 3Dry Technlogy

Soft air for powerful and delicatedrying.



Soft Move

Customised drum movement for a tailored care of your garments.



FreshCare+

Keep your garments fresh up to 6 hours after the cycle is over.



Woolmark Blue Certification

The beauty of wool always preserved.



Easy Cleaning Filter

Easily remove and clean the filter in only three simple steps.









AWZ 9HPS/PRO

Codice EAN: **8003437609770** Dim. (AxLxP): 849x595x656 mm

- 9 kg
- Heat pump
- · Stainless Steel Drum
- Insulation package
- Wide Door opening
- Inverter Motor
- Digit user interface
- 18 Cycles
- 8 Options





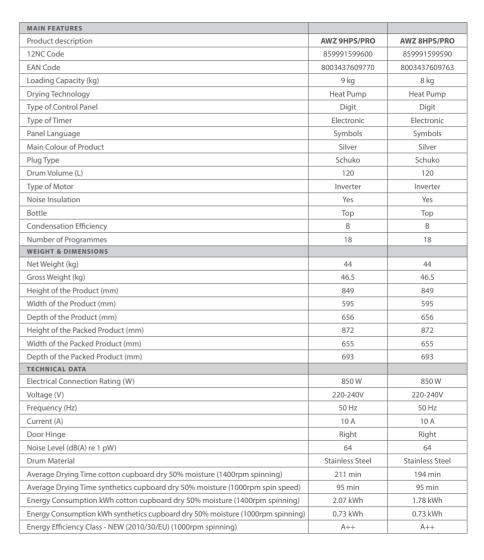




AWZ 8HPS/PRO

Codice EAN: **8003437609763** Dim. (AxLxP): 849x595x656 mm

- 8 kg
- Heat pump
- Stainless Steel Drum
- · Insulation package
- Wide Door opening
- Inverter Motor
- Digit user interface
- 18 Cycles
- 8 Options



Atlantis Top Load Washers and Dryers Great results in ultra-large dimensions

New functions and lower consumption make the Atlantis Collection an ideal and efficient laundry solution for small businesses.





Top load professional washer

Designed to wash more in a single load.



HIGHEST LOAD CAPACITY

Thanks to a 99lt drum capacity, it is possible to process all laundry up to **15 kg with a single load** to save time.

EXTRA SPACE

With a **198-litre drum capacity**, there is plenty of room to easily handle large loads and bulky items.



PORCELAIN DRUM

The anti-corrosive properties of the porcelain drum prevents cracking, chipping or rust build-up.

SMART AGITATOR

The smooth shape of the agitator ensures the right level of friction, reducing laundry entanglement combined with its unique ability to protect fabric fibres.

Atlantis - professional washers







3LWTW4815FW

Codice EAN: 0883049390284 Dim. (AxLxP): 1067x699x686 mm

- 15 kg
- 660 rpm
- 12 programmes
- Hot & cold water inlet
- New smart agitator
- New porcelain drum
- Auto water level sensor
- 4 water temperature options
- 3 soil level options





3LWTW4705FW

Codice EAN: **0883049390260** Dim. (AxLxP): 1067x699x686 mm

- 15 kg
- 660 rpm
- 12 programmes
- Hot & cold water inlet
- New smart agitator
- New porcelain drum
- Auto water level sensor
- 4 water temperature options
- 3 soil level options

Product description	3LWTW4815FW	3LWTW4705FW	
12NC Code	853797365000	853797465000	
EAN Code	0883049390284	3049390284 0883049390260	
Loading Capacity (kg)	15 kg	15 kg	
Maximum Spin Speed (rpm)	660 rpm 660 rpm		
Type of Control Panel	LED (3 knobs)	LED (3 knobs)	
Type of Timer	Electro Mechanical Electro Mechanica		
Panel Language	English/Symbols English/Symbol		
Main Colour of Product	White with Silver Console	White	
Plug Type	Universal Plug - IEC (British / Schuko / SABS / US)	Universal Plug - IEC (British / Schuko / SABS / US)	
Drum Volume (L)	99	99	
Type of Motor	PSC Motor	PSC Motor	
Heating Type	Hot & Cold Water Intake	Hot & Cold Water Intake	
Number of Programmes	12	11	
WEIGHT & DIMENSIONS			
Gross Weight (kg)	61.2	61.2	
Net Weight (kg)	54.4	54.4	
Height of the Product (mm)	1067	1067	
Width of the Product (mm)	699 699		
Depth of the Product (mm)	686	686	
Height of the Packed Product (mm)	1162	1162	
Width of the Packed Product (mm)	737	737	
Depth of the Packed Product (mm)	687	687	
TECHNICAL DATA			
Voltage (V)	220-240V	220-240V	
Frequency (Hz)	50 Hz	50 Hz	
Connection Rating (W)	1000 W	1000 W	
Drum Material	White Porcelain	White Porcelain	



Top load professional dryer

Robust and easy to use.

Autodry System



Innovative and intuitive built-in sensors enable the 6TH SENSE drying technology to automatically detect when the laundry is dry and stops the cycle to prevent overdrying.

WRINKLE SHIELDTM OPTION

When you are unable to remove a load of clothes from the dryer as soon as it stops, wrinkles can form. The Wrinkle Shield™ feature periodically tumbles, rearranges, and fluffs the load to help keep wrinkles from forming.





Atlantis - professional dryers







3LWED4830FW

Codice EAN: 0883049388984 Dim. (AxLxP): 1118x737x717 mm

- 15 kg
- Air-Vented
- LED 3 Knobs
- 18 programmes
- Galvanised drum
- External exhaust pipe
- · Automatic drying cycles
- Drying time selection
- Wrinke shield cycle









3LWED4815FW

Codice EAN: 0883049390604 Dim. (AxLxP): 1118x737x717 mm

- 15 kg
- Air-Vented
- LED 3 Knobs
- 18 programmes Galvanised drum
- External exhaust pipe
- Automatic drying cycles
- · Drying time selection
- Wrinke shield cycle





3LWED4705FW

Codice EAN: 0883049388960 Dim. (AxLxP): 1118x737x717 mm

- 15 kg
- Air-Vented
- LED 3 Knobs
- 16 programmes
- Galvanised drum
- External exhaust pipe Automatic drying cycles
- Drying time selection
- Wrinke shield cycle

MAIN FEATURES/PARAMETERS			
Product description	3LWED4830FW	3LWED4815FW	3LWED4705FW
12NC Code	853797765000	851299601250	853797665000
EAN Code	0883049388984	0883049390604	0883049388960
Loading Capacity (kg)	15 kg	15 kg	15 kg
Technology	Air Vented	Air Vented	Air Vented
Type of Control Panel	LED (3 knobs)	LED (3 knobs)	LED (3 knobs)
Type of Timer	Electro Mechanical	Electro Mechanical	Electro Mechanica
Panel Language	English/Symbols	English/Symbols	English/Symbols
Main Colour of Product	White with Silver Console	White with Silver Console	White
Plug Type	Schuko - SABS	No	No
Drum Volume (L)	198	198	198
Type of Motor	PSC Motor	PSC Motor	PSC Motor
Heating Type	Electric	Electric	Electric
Number of Programmes	18	18	16
WEIGHT & DIMENSIONS			
Gross Weight (kg)	59,4	58.06	56.25
Net Weight (kg)	54,4	53.07	51.26
Height of the Product (mm)	1118	1118	1118
Width of the Product (mm)	737	737	737
Depth of the Product (mm)	717	717	717
Height of the Packed Product (mm)	1100	1140	1100
Width of the Packed Product (mm)	750	742	750
Depth of the Packed Product (mm)	780	780	779
TECHNICAL DATA			
Voltage (V)	220-240V	220-240V	220-240V
Frequency (Hz)	50 Hz	50 Hz	50 Hz
Connection Rating (W)	3250 W	4500 W	4500 W
Drum Material	Galvanised	Galvanised	Galvanised



